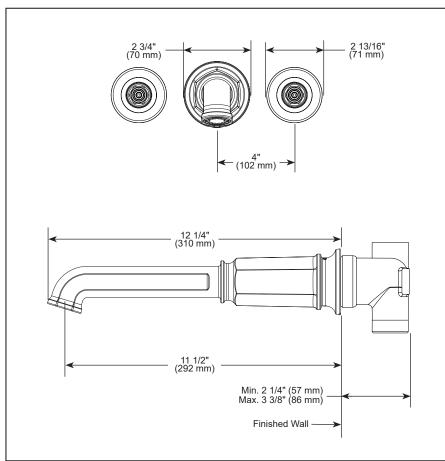
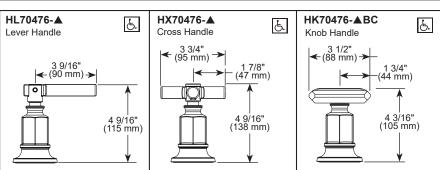


**Submitted Model No.:** 

Specific Features:





▲ Designate proper finish suffix

# BRIZO

## TWO HANDLE **WALL MOUNT TUB FILLER**

■ Invari <sup>™</sup> Bath Collection

#### STANDARD SPECIFICATIONS:

- Max flow rate 9.3 gpm @ 60 psi, 35.2 L/min @ 414 kPa
- Trim only, rough-in R70400 required for installation
- Three hole mount, 8" center-to-center
- Ceramic hot and cold mixing valves (90° max rotation)
- Optional RP92777 will accommodate up to max 4 1/2" depth - extension kit sold separately
- Solid brass construction
- Drain not included
- Handles sold separately

### **WARRANTY**

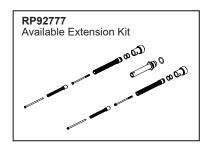
- Parts and Finish Lifetime limited warranty; or for commercial purchasers, 10 years for multi-family residential (apartments and condominiums) and 5 years for all other commercial uses, in each case from the date of purchase.
- Electronic Parts and Batteries (if applicable) 5
  years from the date of purchase; or for commercial
  purchasers, 1 year from the date of purchase. No warranty is provided on batteries.



WARNING: Risk of personal injury. Do not use the tub filler as a grab bar or support bar. Install this product according to the installation quide.

#### **COMPLIES WITH:**

 ASME A112.18.1 / CSA B125.1 Indicates compliance to ICC/ANSI A1 17.1



**Brizo Kitchen & Bath Company** 55 E. 111th Street, Indianapolis, IN 46280 350 South Edgeware Road, St. Thomas, ON N5P 4L1 © 2019 Brizo Kitchen & Bath Company