# Water Supply Loose Key Stop Valve

**Product Specifications** 



#### **FEATURES**

- Easy Quarter Turn Operation
- Inlet 1/2" Nom. Comp. (5/8" O.D.)
- Outlet 3/8" O.D. Comp.
- Loose Key for Vandal Resistance
- Temperature: 40° to 140° Fahrenheit
- Pressure: 125 PSI Maximum
- Material: Machined One Piece Brass Body
- Brass Stem and Chrome Ball
- Chrome Plated

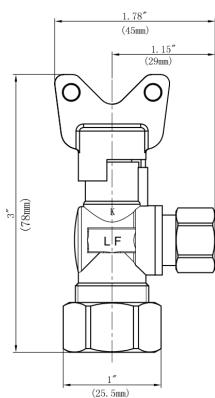
### **APPLICABLE STANDARDS/CODES**

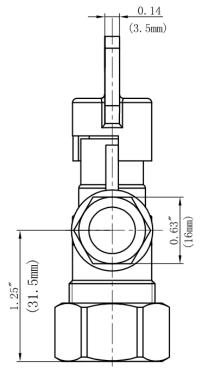
Specified model meets or exceeds the following:

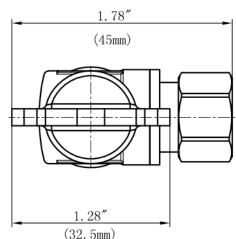
- ASME A112.18.1/CSA B125.1
- IAPMO/cUPC
- NSF/ANSI 372
- NSF/ANSI 61 Sec. 9
- \*≤ .25% Pb



## **MLQTSCR19CX**







#### Warranty

See warranty information for more details. All dimensions listed are nominal. MAINLINE® reserves the right to make product and material changes at any time without notice



Contact your sales representative for more information or visit our website at mainlinecollection.com