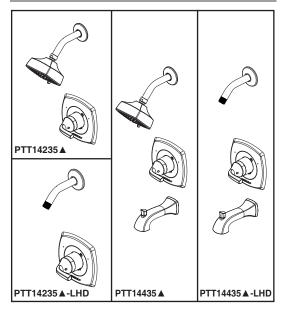
# PEERLESS

PTT14235 PTT14435 PTT14235▲-LHD PTT14435▲-LHD



## **TUB AND SHOWER FAUCET TRIM**

■ Parkwood<sup>™</sup> Collection Shower Only (PTT14235 ▲ & PTT14235 ▲ -LHD) ■ Tub/Shower (PTT14435 ▲ & PTT14435 ▲ -LHD)

# **STANDARD SPECIFICATIONS:**

- Maintains a balanced pressure of hot and cold water even when a valve is turned on or off elsewhere in the system.
- For use with MultiChoice<sup>®</sup> Universal rough valve body (R10000 Series); not included.
- Back-to-back installation capability.
- Temperature only controlled with handle rotating a maximum of 120° from full cold to the full hot.
- Cartridge utilizes integral check valve to prevent the cross flow of water within the valve.
- Shower head maximum flow rate 1.5 gpm @ 80 psi, 5.7 L/min @ 550 kPa.
- Easy-turn 6-spray setting shower head.
- Slip-on tub spout.

#### WARRANTY:

Parts and Finish - Lifetime limited warranty; or for commercial purchasers, 10 years for multi-family residential (apartments and condominiums) and 5 years for all other commercial uses, in each case from the date of purchase.



Pause

Shampoo Rinse

w/ Full Spray

#### **COMPLIES WITH**

- ASME A112.18.1 / CSA B125.1
- EPA WaterSense® (Applies to PTT14235, PTT14435 & RP100987 only)

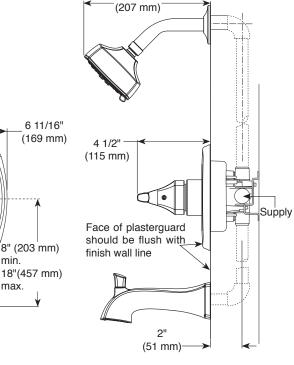
Locial Compliance to ICC/ANSI A117.1 - Valve control only

min.

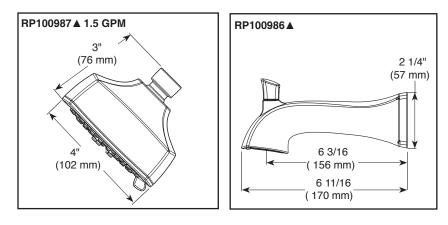
max.

2 1/2"

(64 mm)



8 1/8"



## **Spray Pattern**



▲ Designate proper finish suffix

PSP-B-PTT14435 Rev. A